AnserRF

Internal Matching GaN Power Amplifier Module

ANMI044050-P43

C-band matched GaN power amplifier module

Features:

Frequency: 4.4~5GHz

Saturated Output Power: Psat≥43dBm

PowerGain: Gain≥23dB Efficiency: η=30%(type)

Port Matching: $Z_{in}/Z_{out}=50\Omega$

Description:

ANMI044050-P43 is an internal matching GaN power amplifier module, which adopts advanced co-planar internal matching MCM and thin film circuit technology. The typical working frequency range is 4.4~5GHz. This device can be used in different RF/Microwave system and subsystem. The high output power level, high efficiency and wide operating temperature range can make application very flexible.

Maximun Ratings (TC=25°C, Not recommended working under this condition):

	Symbol	Value	Unit
Voltage between source and drain	V _{DS}	40	V
Voltage between gate and source	V _{GS}	-5	V
Storage Temperature Range	T_{stg}	-65 to +175	°C
Drain and Source Channel Temperature	Tch	175	°C

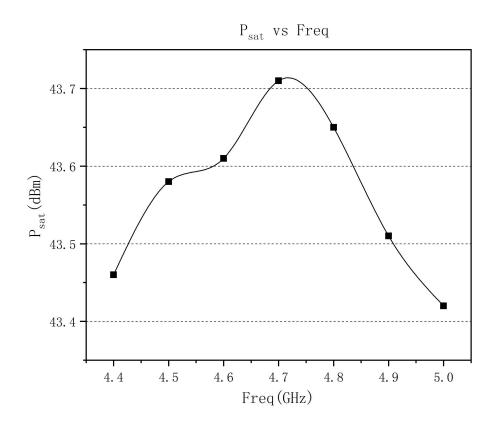


Internal Matching GaN Power Amplifier Module

Electrical Characteristics:

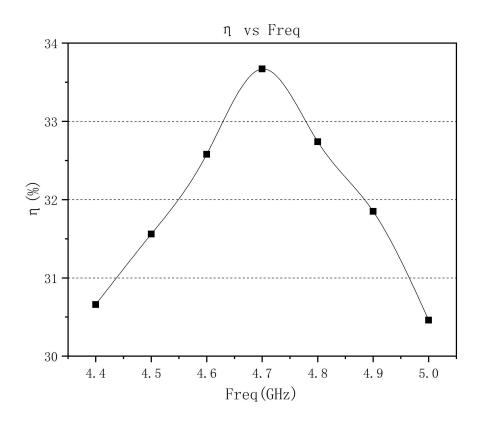
			Value			
	Symbol	Test condition	Min	Тур	Max	Unit
Drain Current	ldsr	Vds=28V CW. Pin: 20dBm Freq: 4.4~5GHz	-	2.4	-	А
Saturated Output Power	Psat		43	-	-	dBm
Gain	Gp		23	-	-	dB
Efficiency	η		-	30	-	%
Gain Flatness	ΔG		-0.8	-	+0.8	dB

Typical Curve:

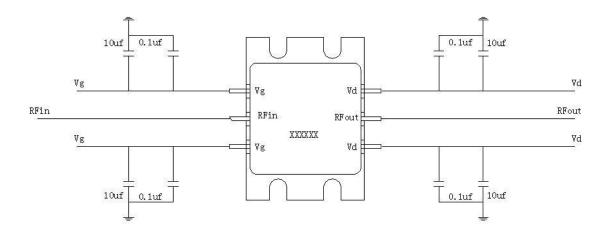




Internal Matching GaN Power Amplifier Module



Application Circuit:



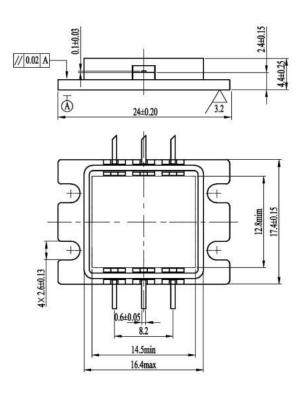


Internal Matching GaN Power Amplifier Module

ESD Level:

ESD	Class III	2000V

Outline:



Precautions for use:

- Pay attention to drying transportation and storage.
- Pay attention to anti-static during chip use and assembly, and wear grounding anti-static bracelet.
- When powering up, first apply grid power then add leakage.